





Erlang, Open Source and The Connected Car

2016-03-11

Ulf Wiger GENIVI



GENIVI Alliance





GENIVI Alliance



GENIVI is a registered trademark of the GENIVI Alliance in the USA and other countries
This work is licensed under a Creative Commons Attribution-Share Alike 4.0 (CC BY-SA 4.0)



GENIVI Members

Original car manufacturers





























OSV, Middleware, HW, Svc Suppliers























































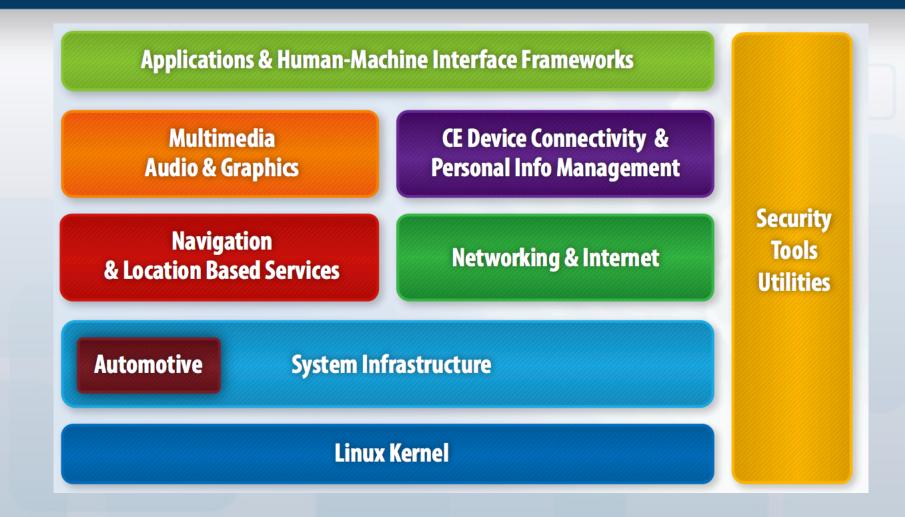








GENIVI Projects



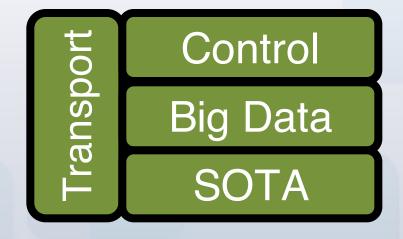


Current dissatisfaction

- At least 20 percent of new-vehicle owners have never used
 16 of the 33 technology features measured (J D Power DrIVE Report 2015)
 - in-vehicle concierge (43%)
 - mobile routers (38%)
 - automatic parking systems (35%)
 - head-up display (33%)
 - built-in apps (32%)
- Hard-to-use in-vehicle tech can be a safety risk
 - Insurance claim costs can increase



RVI – Remote Vehicle Interaction





RVI Transport

Provide P2P based provisioning, authentication, authorization, discovery and invocation between services running inside and outside a vehicle.

P2P

Internet connection not required for two peers to exchange services.

Provisioning

Add, delete, and modify services and network nodes.

Authentication and Authorization

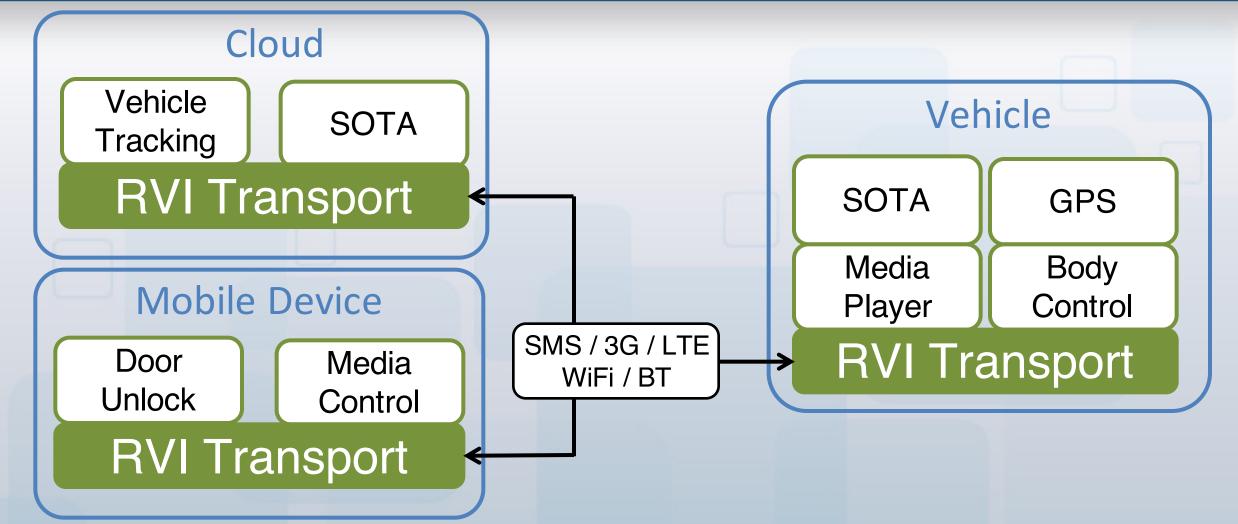
Proves that a service is who it claims to be, and has the right to invoke another service.

Discovery and Invocation

Allow two peers to exchange services that the other party is authorized to use, and invoke those services over any data link.

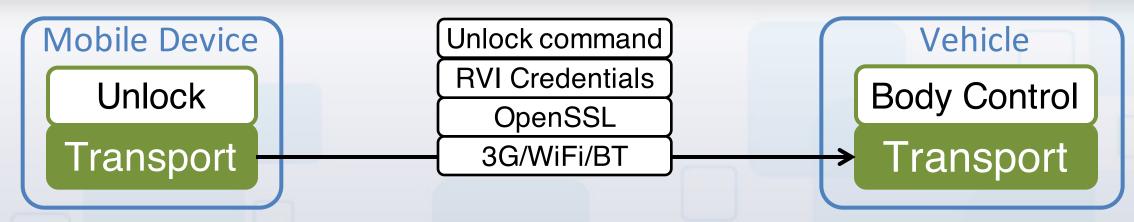


Schematics





Security



OpenSSL

TLS provides core eavesdropping and MITM attack protection

RVI Credentials

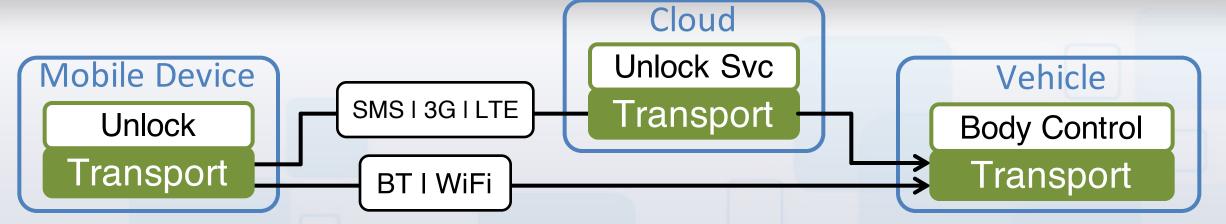
Signed by root server to prove device authenticity and its right to invoke unlock on the given vehicle

Unlock

Will only be accepted by vehicle if validated certificate specifies device's right to invoke unlock command



Robustness



Multi-pathed commands

Commands can be tried over multiple data links, both as peer-to-peer and via backend server.

Traffic prioritization

Forces high-bandwidth services to use WiFi while allowing mission-critical svcs to use 3G and SMS.

Multi-protocol

A single service (such as unlock) can employ different protocols and data links depending on the targeted vehicle type.



SOTA Software Over The Air





Purpose



Use the cloud



to install software



on any vehicle



The user's story

When owner starts the car in the morning, an update icon is displayed on the head unit.

After learning that the update allows the car to analyse its daily commute to optimize drivetrain management, saving 6% fuel, the owner installs it.

When the owner drives home after work, the new app is available showing how the vehicle is adapting to the commute to minimize fuel consumption.



Overview



SOTA Server [Cloud]

Manages software images and vehicle database

SOTA Client [Head Unit]

Validates and installs software received from SOTA Server

Electronic Control Units

Installs firmware forwarded from SOTA Client



Use Case

Queue software update in the cloud

Transmit software to vehicle

Validate received software

Install software in Head Unit or ECUs

Installation report sent back to cloud



Feature - Benefit

Open Source

• Free to use. Free to modify. Free to integrate.

Reference end-to-end implementation

Ready to deploy for evaluation and prototypes

Billing cycle aware

Avoids data plan overrun costs

Mixed asset management

One system to handle legacy and new fleets

Genivi reference system

Vetted architecture with broad industry support

Logistic system separated from transport

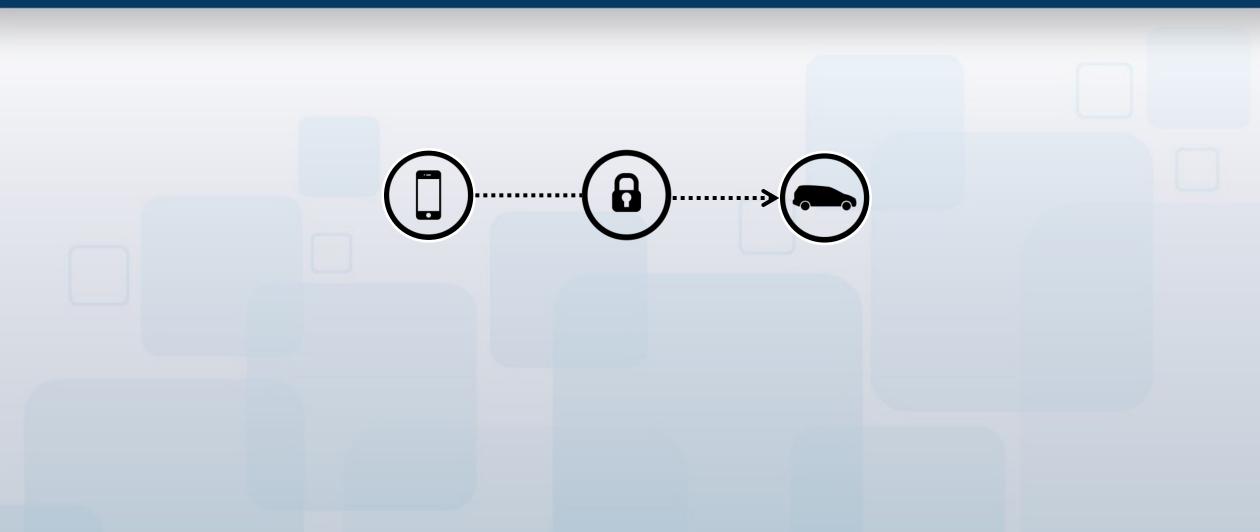
Allows for integration with existing production system

Vehicle configuration-based targeting

• Installs updates only on vehicles with given specification



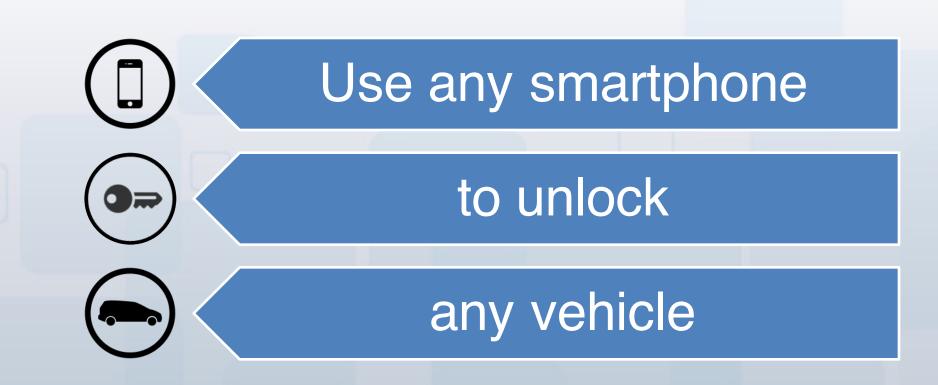
Control Demo: Mobile Unlock



GENIVI is a registered trademark of the GENIVI Alliance in the USA and other countries this work is licensed under a Creative Commons Attribution-Share Alike 4.0 (CC BY-SA 4.0)



Purpose





The user's story

An owner is travelling when a friend emails her to ask if he can borrow her car.

The owner brings up her guest driver app and sends a virtual car key, valid over the weekend, to her friend.

After the friend receives the key, he can walk up to the car to have his phone automatically unlock and start it.



Overview – Demo system



Key management website [Cloud]

Allow vehicle owners to provision and transmit keys to any android app

Android unlock app [Mobile Device]

Runs a background service using keys to lock/unlock select vehicles

Unlock / Keyfob [Raspberry Pi]

Receives, validates, and executes received lock/unlock command using a keyfob



Use Case

Vehicle owner sends access rights to a mobile device

Mobile device receives and stores key

Subscriber walks up to vehicle

Mobile device uses Bluetooth to unlock vehicle



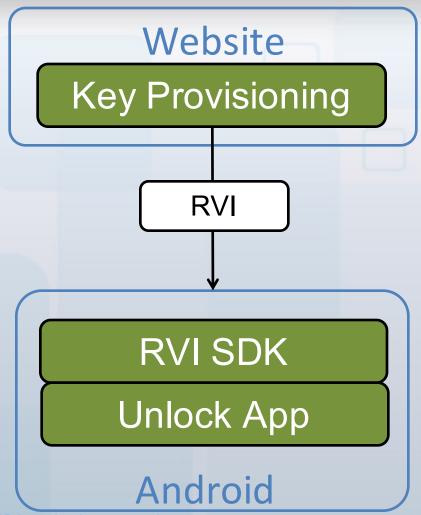
Key provisioning

A guest driver is provisioned with vehicle id and target Android device

An RVI credential containing target service (genivi.org/[VIN]/unlock) is created and signed by the root certificate

RVI credential is transmitted from website to target Android device using RVI

Unlock app on Android device receives credential and stores it as an RVI certificate





Vehicle

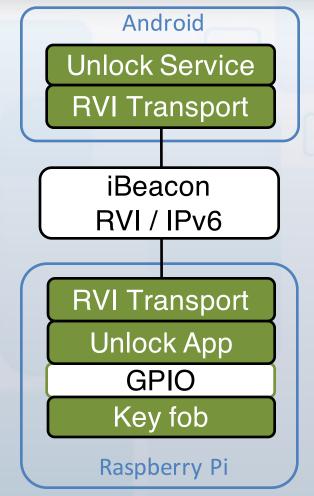
Unlock service detects vehicle presence

Unlock service sends unlock command to Android RVI

RVI forwards command, with provisioned credentials, to Raspberry RVI using Bluetooth

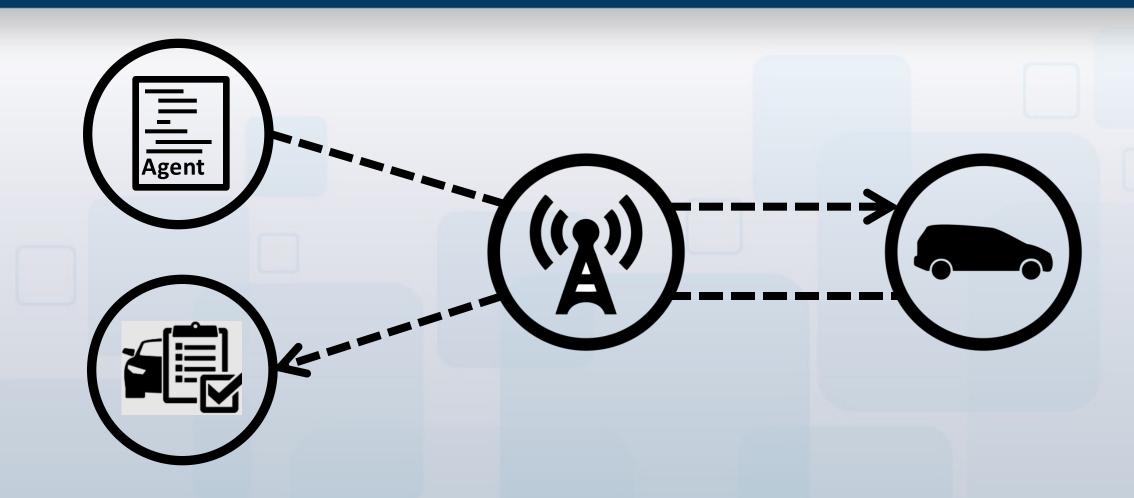
Raspberry RVI validates command and forwards it to Unlock app

Unlock app manipulates GPIO pins to press the unlock button on key fob





RVI Big Data – Dynamic Agents





Purpose



Deploy remote probes



to monitor vehicles



and report results



The user's story


A young entrepreneur comes up with an idea of letting people monitor their shared cars to make sure they are not abused.

By purchasing the V2XBoard and downloading the RVI – Dynamic Agent starter pack, she can develop her app using her own car as a test platform.

The entrepreneur demonstrates the finished application to an TaaSoriented OEM who can bring it to production quickly since they both use the same connectivity stack.



V2X Board



https://github.com/PDXostc/rvi_v2x_hardware

Accelerometer

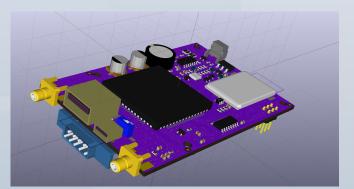
Power Management

CAN Interface

Modem/GPS

Raspberry Pi

V2X version 2.0



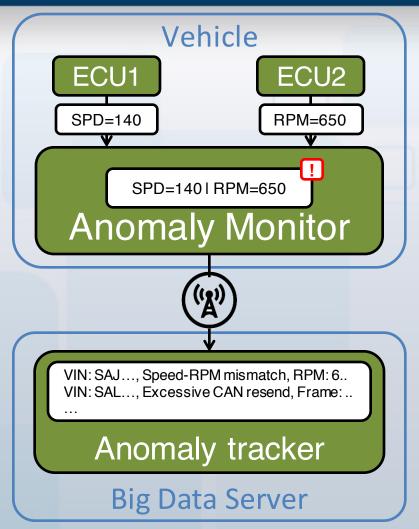


Use case: Health Monitor

Anomaly monitor agent reads data from vehicle buses

Any anomalous data detected by the agent is reported to the big data server

Big data server profiles all incoming data to generate failure trends and analysis





Overview – OEM solution



Agent Server [Cloud]

Distributes dynamic agents over the air, using RVI, to vehicle TCUs

IVI [Head Unit]

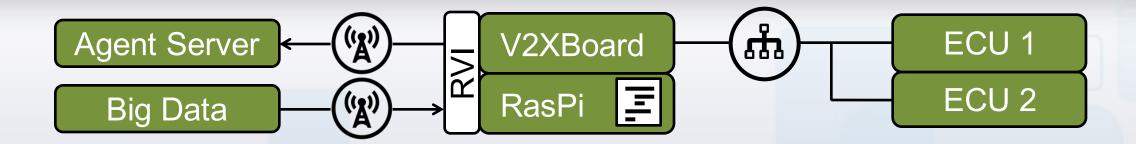
Executes dynamic agents in background to monitor ECU data streams

Big Data [Cloud]

Receives and analyses reports transmitted from dynamic agents through RVI



Overview – Entrepreneur solution



Agent Server [Cloud]

Distributes dynamic agents over the air, using RVI, to vehicle TCUs

Raspberry Pi / V2XBoard

Runs RVI and agent. V2XBoard for OBD2/CAN integration and M2M communication

Big Data [Cloud]

Receives and analyses reports transmitted from dynamic agents through RVI

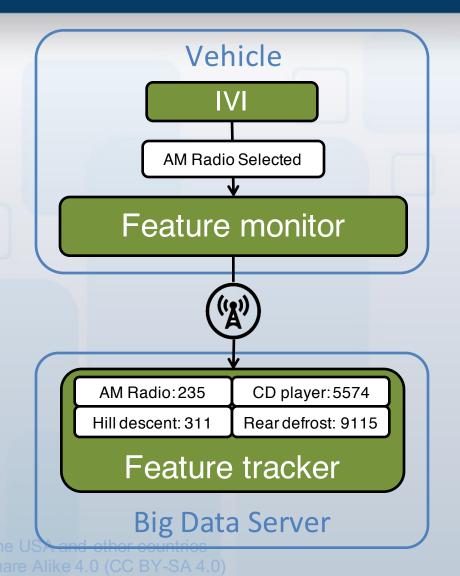


Use case: Feature usage

Feature monitor records all in-cabin feature usage

Periodic reports are sent by the feature monitor to the big data server

Feature tracker compiles report of fleet-wide feature usage



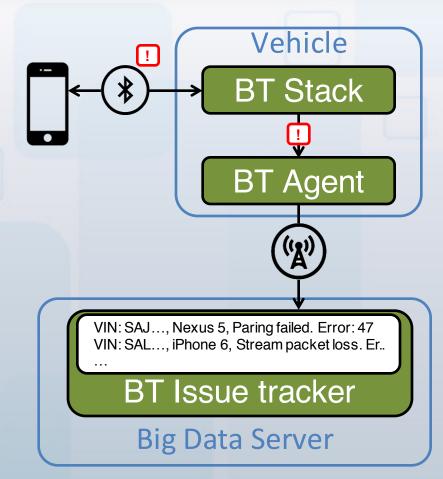


Use case: BT issue tracker

Bluetooth issue agent monitors pairings, streaming, and other possible failure points in the IVI BT stack

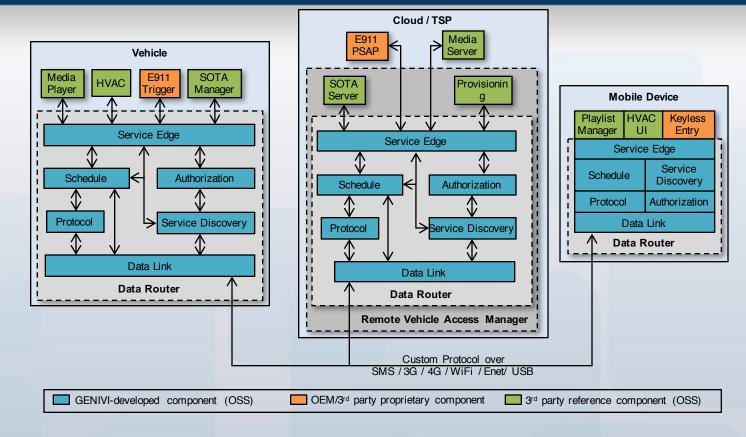
Any BT error is logged with circumstances and equipment ID

Error reports are transmitted to backend server for further analysis and bug fixes





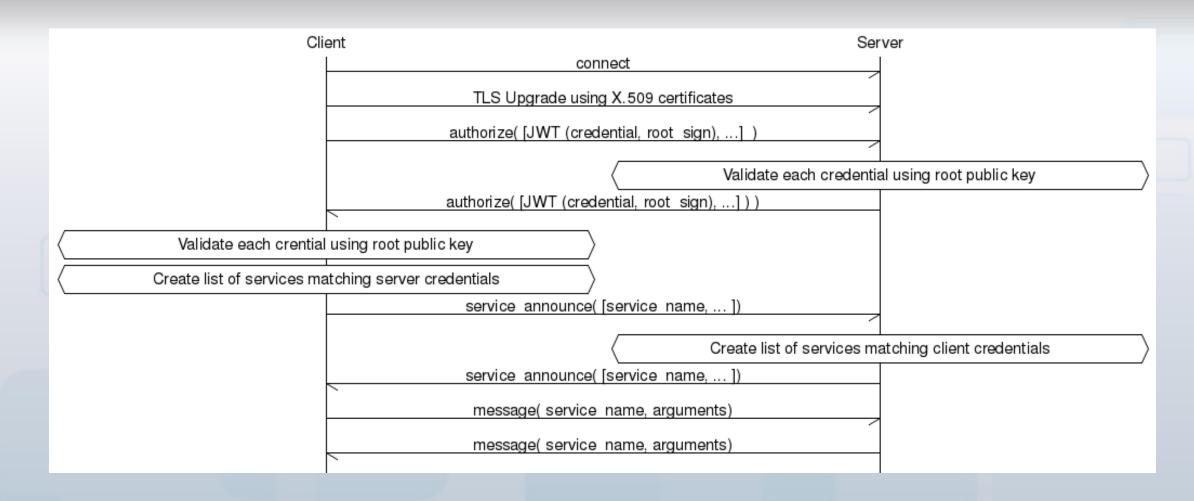
RVI Transport – A Closer Look



https://github.com/PDXostc/rvi_core



RVI Protocol





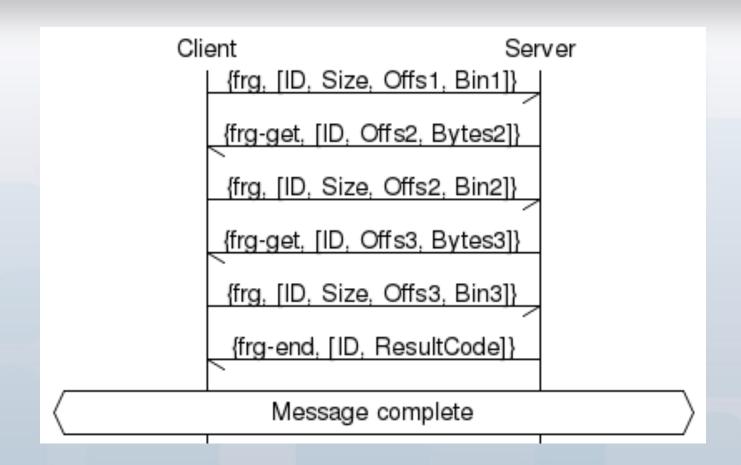
RVI Credentials

- Encoded as JSON Web Tokens (JWT) by provisioning service
- Validated using root cert public key
- Inform service announcements
- Service invocations authorized through patternmatching (wildcards optional)

```
"create timestamp": 1439925416,
"right_to_invoke": [
    "genivi.org/vin/"
"right_to_receive": [
    "genivi.org/backend/sota"
"id": "insecure cert",
"iss": "genivi.org",
"device cert": "",
"validity": {
    "start": 1420099200,
    "stop": 1925020799
```



Message Chunking





Service Edge API

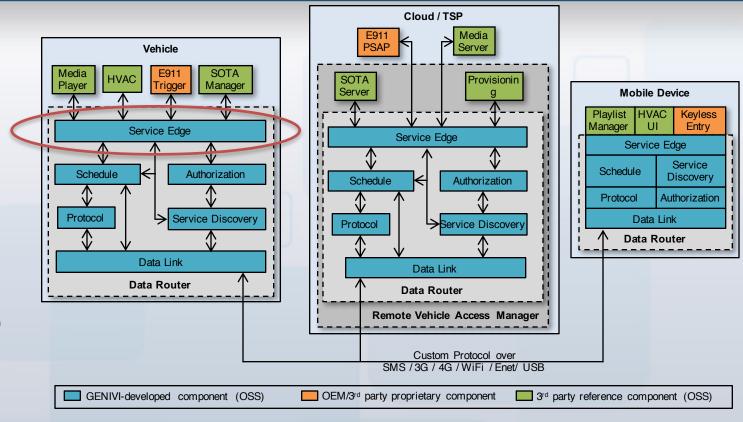
RPCs:

```
register_service(Svc, Addr)
unregister_service(Svc)
get_available_services()
message(Svc, Timeout, Params)
```

Notifications:

```
service_available(Svc)
service_unavailable(Svc)
handle_remote_message(
   IP, Port, Svc, Timeout, Params)
handle_local_timeout(Svc, TID)
```

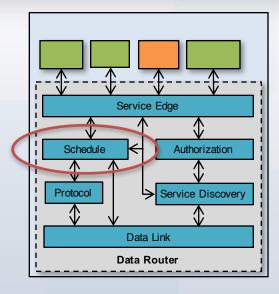
- JSON-RPC
- Websocket
- (msgpack-RPC soon)





Schedule Logic (sketch)

```
{routing rules,
  [{"jlr.com/backend/",
      [{proto_json_rpc, {dlink_tcp_rpc,
                         [{target, "38.129.64.31:8807"}]
       } }
   {"jlr.com/vin/",
      [{proto_json_rpc, {dlink_tcp_rpc, [broadcast,
                                         {interface, "wlan0"}]}},
      {proto_json_rpc, {dlink_3g_rpc, [initiate_outbound]}},
       {proto sms rpc, {dlink sms rpc, [{max msg size, 140}]}}
   {"", % catch-all
     [{proto_json_rpc, dlink_tcp_rpc}]}
  ] }
```





RVI Status

- Version 0.5.0 recently released (License: MPL 2.0)
- rvi_core (RVI Transport) usable for pilots
 - Debian and Raspian packages built
 - Automated test suite (Common Test)
- Android SDK
- iOS SDK
- Python support libs
- Dynamic agent demos



